What is AFPAAS?

AFPAAS is the Air Force Personnel Accountability and Assessment System. It is a website designed to help Air Force personnel and their families directly affected by natural and man-made disasters.

- Update Current Accounting Status
- Update Contact/Location Information ("My Info" tab)
- Add/Remove Family Members
- Update Family Members Contact/Location Information

Why is AFPAAS needed?

- AFPAAS provides a tool to report your status, current location, update emergency contact information and request assistance.
- AFPAAS helps the Air Force leadership to account for personnel and to make decisions that support you and your family.

Additional Resources

- **Home Page** for timely, changing information
- Reference Library (phone number, websites, instructions, policies, etc.) provided for employees to have access to resources



Who can use AFPAAS?

AFPAAS is available to all Air Force affiliated personnel and their family members. This includes Active Duty, Select Reserve, DAF and NAF Civilians, AF Contractors (OCONUS), and their family members, including personnel on temporary duty status, on leave or on a pass in the affected area.

Where is AFPAAS on the Internet?

https://afpaas.af.mil/

What if I do not have access to the Internet?

If you are displaced from your home or office, or do not have access to a computer, you can contact someone with Internet access and ask them to use AFPAAS on your behalf. You can also access AFPAAS from any computer available to you. Alternatively, you can request assistance from local authorities and relief agencies. If you don't have Internet access, call your command representative or one of the telephone numbers below:

Air Force Personnel Readiness Cell 1-800-435-9941

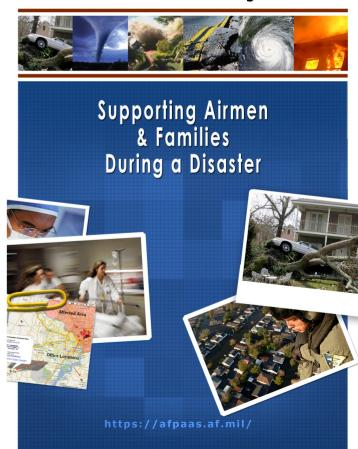
or 1 (210) 565-2020/DSN 665-2020

AFPAAS Help Desk 1-866-946-9183 or 1 (619) 553-8167/DSN 553-8167





Air Force Personnel Accountability and Assessment System



Step 8. Print, edit or view your entries



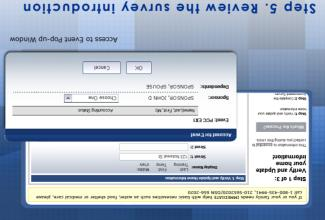
Comments" at any time to update your status. rate and complete as possible. You can use "Add Mote: Please ensure that your entries are as accu-

entering your accountability status. Congratulations! You have completed

- information as your status changes. news and learn how to update your Please view the home page for useful
- "My Info" tab. location information regularly on the • REMEMBER: Update your contact and

Personal and Family ?

Step 4. Verify and update your information





SULVEY INTRODUCTION FAQ PAGE

Step 6. Complete the assessment survey



Assessment Page Samples

51ep 7. Review the confirmation window



Confirmation Pop-up Window

How does AFPAAS Work?

complete the following eight basic steps: secure website using a computer. Simply submit vital accountability information into a AFPAAS allows you and your family members to

SAA97A of nogol : [q9t2

/lim.fs.zssqfs//:2dtth


Here button. 51ep 2. Click the "Airmen/Civilians" Click



Step 3. Select Login Method



Mod bns NSS s'yonoor's 5SN and DOB



therefore, an assessment survey is not required. indicates that you are not affected by the disaster; Note: If the window above appears, AFPAAS data